## **Chicken Digestion**

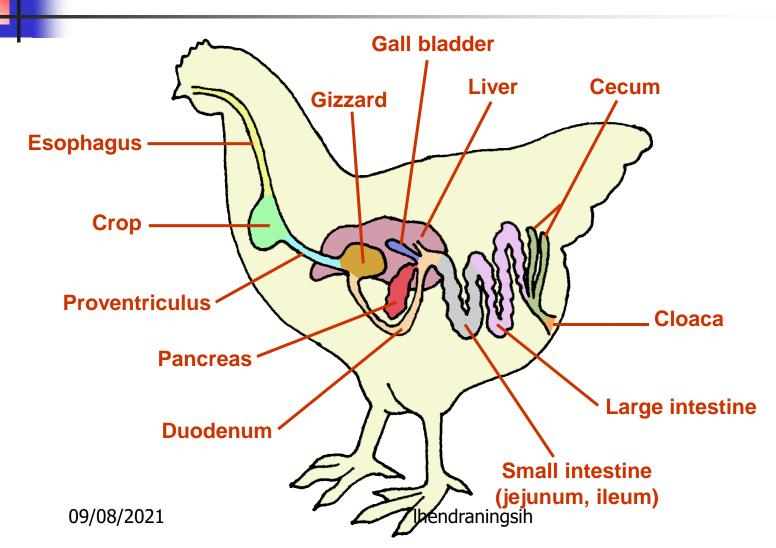
# **Definition of Digestion**

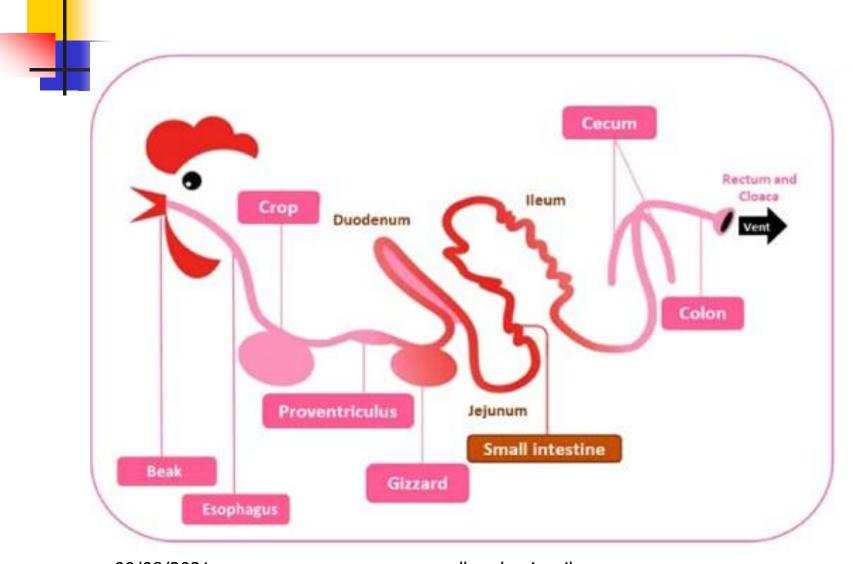
- The breakdown of feed (food) by the digestive system (tract) in preparation for absorption and utilization by the animal.
- The breakdown of complex materials into their constituent parts so the nutrients can be absorbed and metabolized in the body.

# The Functional Anatomy of the Monogastric Digestive Tract

09/08/2021

### **Digestive Tract - Poultry**





09/08/2021

## Organs of the Digestive System – *Monogastrics* –

### **Specialized Organs in Poultry**

Beak

▶ No lips, no teeth, and no chewing.

#### Crop

Out-pocketing of the esophagus that provides storage for consumed food.

Foodstuffs moistened and softened (little if any digestion).

09/08/2021

## Organs of the Digestive System – Monogastrics –

### Specialized Organs in Poultry (continued)

#### Proventriculus

Glandular stomach where the first significant amount of digestive juices are added.

### Gizzard

A muscular organ used to grind and break up food.

May contain grit (small stones) eaten by animal

09/08/2021

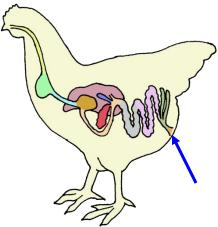
## Organs of the Digestive System – *Monogastrics* –

### **Specialized Organs in Poultry** *(continued)*

#### <u>Cloaca</u>

Common chamber into which the digestive, urinary, and reproductive tracts open.

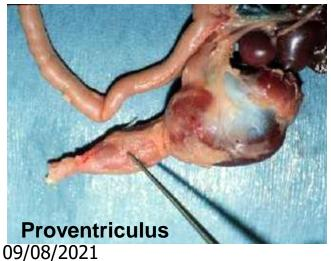
> When fecal material is excreted, the cloaca folds back at the vent allowing the rectal opening of the large intestine to push out, closing the reproductive tract opening.



# Specialized Poultry Organs










Ihendr<del>aningsin</del>



09/08/2021